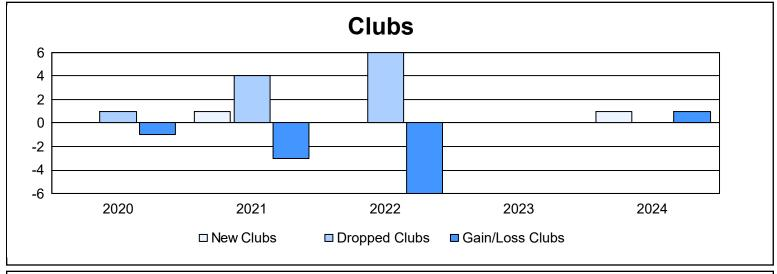
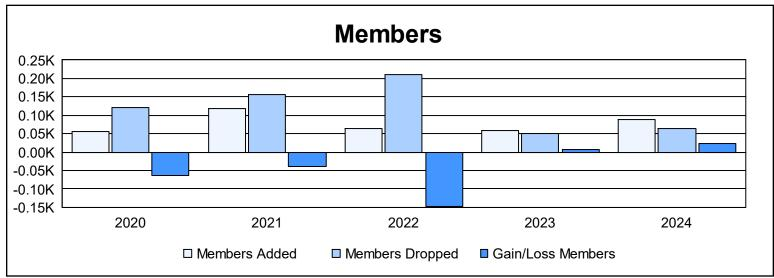
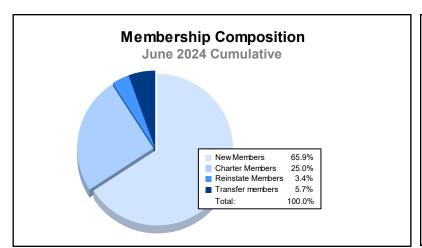
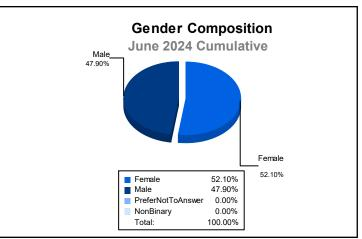
District LA 1 As of June 2024 Cumulative

Year	New Clubs	Dropped Clubs	Gain/ Loss Clubs	New Members	Charter Members	Reinstate Members	Transfer Members	Total Member Added	Total Members Dropped	Gain/ Loss Members
2019-2020	0	1	-1	33	3	19	2	57	120	-63
2020-2021	1	4	-3	85	25	1	6	117	155	-38
2021-2022	0	6	-6	46	2	14	1	63	211	-148
2022-2023	0	0	0	58	0	0	0	58	51	7
2023-2024	1	0	1	58	22	3	5	88	65	23
Average	0	2	-2	56	10	7	3	77	120	-44









MBR0065 Page 2 of 2 8/14/2024 5:25:18PM